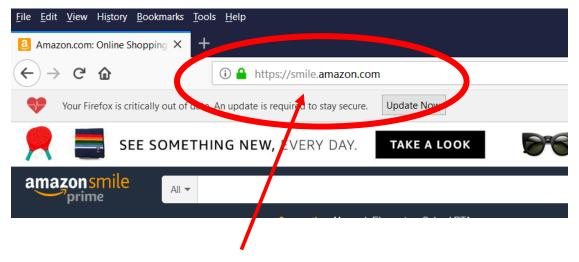
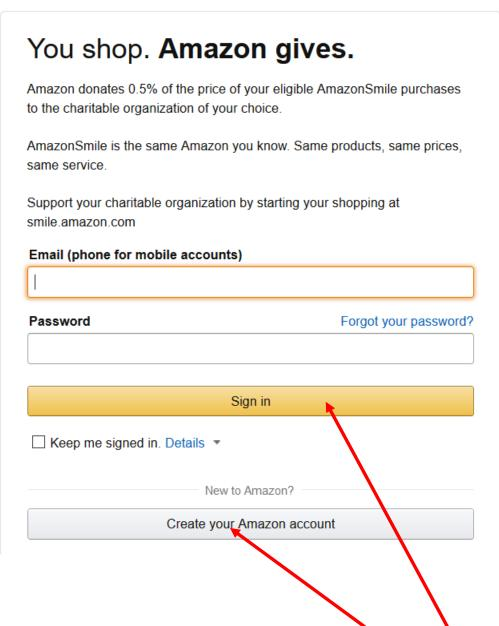
Creating Amazon Smile Account:



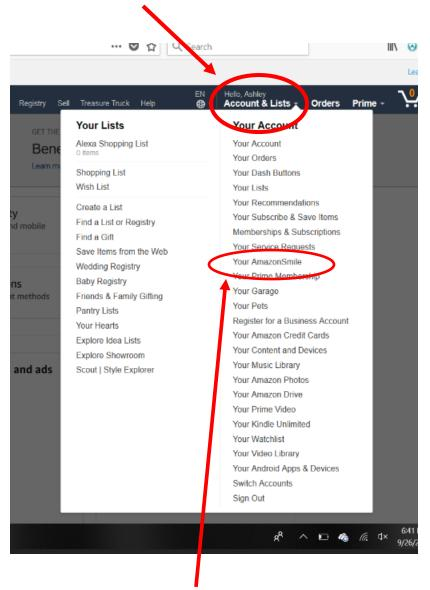
1. Go to this web address to pull up the Amazon Smile Webpage.

amazon smile



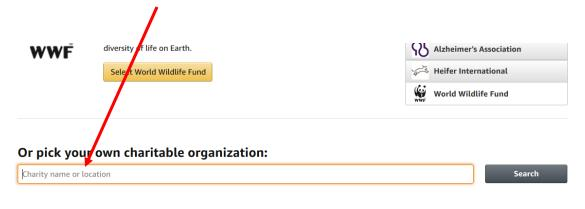
2. The following page will appear. Click here to create a new Amazon account if you do not already have one. Skip this step if you already have an Amazon account and sign in above with your email (or phone number) and password.

3. Click on "Account & Lists" so this drop down list will appear.



4. Next click on "Your AmazonSmile".

- 5. Click Change your charity.
 - 6. Type in Langston Charter Middle School



		Back to top	
Get to Know Us	Make Money with Us	Amazon Payment Products	Let Us Help You
Careers	Sell on Amazon	Amazon Rewards Visa Signature Cards	Your Account
Blog	Sell on Amazon Handmade	Amazon.com Store Card	Your Orders

7. Choose this selection



NOTE:

Very important!

You must log in to the <u>https://smile.amazon.com</u> each time to log in to Amazon in order for Langston to receive their charitable donation when you shop. The Amazon app will not work.